

Published online on the page : <u>https://ejournal.uinbukittinggi.ac.id/index.php/ijokid/</u>

Knowbase : International Journal of Knowledge in Database

| ISSN (Print) 2798-0758 | ISSN (Online) 2797-7501 |



# Implementation of the Laravel Framework in the Administration of Letter Submission and Issuance Information System

M. Haikal<sup>1,\*</sup>, Sarwo Derta<sup>1</sup>

<sup>1</sup>Universitas Islam Negeri Sjech M. Djamil Djambek, Bukittinggi, Indonesia

#### **Article Information**

Article History: Accepted by the Editor: June 27, 2023 Final Revision: June 23, 2023 Published Online: June 30, 2023

#### Key Word

Information System Laravel Mail Management Waterfall

#### Correspondence

E-mail: mhaikal20@gmail.com\*

# ABSTRACT

Administrative management of the Faculty of Islamic Economics and Business (FEBI) at State Islamic University of Sjech M. Djamil Djambek Bukittinggi is still ineffective, where mail management is still done manually or semi-automatically. However, the number of letters published is still limited. The situation in this faculty often results in long queues when students need to collect their letters. Students have to come directly to the faculty to check whether the letters they have submitted have been issued or not. However, there is currently no specific information system in place to manage administrative difficulties linked to letter submission and issuance at FEBI. As a result, improvements in this area are required to boost the efficiency and convenience of administrative procedures at the faculty. The purpose of this research is to create an Administration System for Letter Submission and Issuance at the Faculty of Economics and Islamic Business, UIN Bukittinggi, utilizing the Laravel framework and the MySQL database. This technology enables users to manage correspondence online, making it more productive and efficient. This study uses the Research and Development (RnD) version of the Pressman waterfall model. The system was built using Visual Studio Code software and using the Laravel framework as the back end and CSS bootstrap as the front end. The system can help students in managing correspondence effectively and efficiently.

This is an open access article under the CC-BY-SA license



#### 1. Introduction

A Higher Education Institution is the most prestigious formal institution where members of the community can get an education. This institution implements educational programs that include a variety of components. Students are one of the most significant aspects of a higher education institution. The amount and quality of students, who are the backbone of every higher education institution, might indicate its success or failure [1]. Student academic activities cannot be separated from administration, one of which is submission and publishing services [2]. The current development of technology also has a significant impact on various aspects of life, including the field of education. In this context, the application of technology in higher education administration becomes increasingly important. One area where technology can play a role is in the process of document submission and issuance, which can optimize efficiency and the quality of services provided to students.

The importance of administration is also regulated in Government Regulation Number 4 of 2017 concerning the Organization and Management of Higher Education. In this regulation, it is explained that higher education institutions are regulators, planners, supervisors, monitors, evaluators, and providers of

guidance and coordination for the implementation of various levels and types of higher education by the minister to achieve the goals of higher education [3]. The explanation of the verse can be interpreted that universities play a role as both education providers and administrators. In a university, student activities cannot be separated from administration, starting from the registration of new students to the process of academic activities, handling application submissions, and issuing letters. These are all part of academic administration that should be managed by staff in each faculty. One of the administrative services is student letters. A letter is a type of written communication media that is used to deliver information, assertions, or messages to other parties who have unique demands or activities with other individuals. It is a written communication between the first and second parties on a specific-sized piece of paper [4]. Correspondence is classified into numerous sorts based on its side and purpose, as well as its shape and character [5]. A letter is a type of communication used to deliver written information from one person to another.

The Administration Information System for letter requests and issuance is one system that can help with this procedure. An information system is an organization that combines the needs and processing of everyday transactions, supports administrative operations, and generates the required reports [6]. This system is a web-based application that employs the PHP programming language, which is an open-source language noted for its simplicity and built-in features beneficial for managing common online application development requirements [7], and MySQL database, using a Database Management System (DBMS) for its management which will assist in database management [8]. and online-based internet so it can be accessed anywhere. With the usage of a system, students who will manage the letter merely need to access it via the internet, whether on a PC or a smartphone.

# 2. Method

# 2.1. Type of Research

This research falls under the category of Research and Development (R&D). In simple terms, the research and development method is a research approach used to create a specific product and test the effectiveness of that product [9]. In system development, this research uses the waterfall model.

## 2.2. Research Procedure

The Waterfall model, often referred to as the sequential linear model or the classic life cycle model, provides a sequential or ordered approach to software development, starting from analysis, design, coding, testing, and support phases. According to Pressman in the journal by Permadi Setiawan, the Waterfall model implies a systematic and sequential approach to system development. System development begins with determining requirements specifications and proceeds through stages of planning, modeling, construction, and delivering the system to customers or users (deployment), concluding with ongoing support for the resulting system [2]. The stages of this research can be described as in Figure 1.

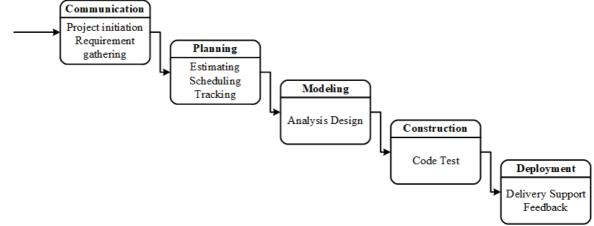


Figure 1. Research Stage

The SDLC waterfall model is often also referred to as the linear sequential model or the classical life flow which is systematic, sequential in building software [10]. This model provides a sequential or organized approach to software development, beginning with analysis, design, coding, testing, and support. According to Pressman in Permadi Setiawan's publication, the Waterfall model indicates a methodical and sequential approach to system development. System development begins with identifying requirements specifications and progresses through stages of planning, modeling, construction, and providing the system to customers or users (deployment), culminating with continuing maintenance for the resulting system [11]. The following is an explanation of the stages carried out in the Waterfall Model according to Pressman [12] :

Communication. This first stage is an important stage, because at this stage data will be collected regarding user needs and defines system specifications in detail.

Planning. Following the completion of the communication process, the next stage is to plan the system work, which comprises the technical tasks that will be completed, the risks that may occur, the resources and data required, the work schedule, and the results that will be produced.

Modeling. During this stage, the plans that were established earlier are translated into a system design before the actual development process begins. This phase focuses on designing the data structure, the architecture of the system to be built, the user interfaces, and the detailed procedures within the system.

Construction. The coding process takes place throughout the construction phase. This level depicts the actual construction of a system. This indicates that during this time, computer utilization is maximized. Following the completion of the coding process, testing will be performed to find any flaws (bugs) in the system, which may then be corrected. This step is critical for assuring the system's functioning and reliability.

Deployment. The final stage of the system development process is deployment. The system is deployed and used by users when the creation and analysis phases are done. The designed system will be subjected to periodic maintenance as needed to ensure its sustained functioning and effectiveness. This upkeep may include updates, bug fixes, and enhancements to satisfy changing requirements or handle any difficulties that develop throughout the operational phase.

## 3. Results and Discussion

The result of the research on the administration information system for letter requests and issuance in the Faculty of Islamic Economics and Business has produced a system that is useful for simplifying administrative processes related to letter requests and issuance for students. This system allows students to handle their letter requests through a specialized system that deals with the issues of requesting and issuing letters without the need to physically visit the campus. For administrators, it also facilitates document archiving and generates reports for tracking incoming and outgoing student letter data within the faculty. With the existence of an administrative information system for submitting and issuing letters at the Faculty of Islamic Economics and Business for both students and administrative staff who are on campus, this system can help in the process of administering letters to be more effective and efficient. System development refers to the following waterfall stages :

#### 3.1. Communication

#### 3.1.1. Project initiation

Before developing the system, the author conducted interviews at the Faculty of Islamic Economics and Business, identifying various concerns, such as letter handling, which is still done manually or semi-automatically. The number of letters issued is still limited. When students want to pick up letters from the faculty, there is a big line.

#### 3.1.2. Requirement gathering

This stage consists of two requirements, namely functional requirements and non-functional requirements. Functional requirements for super admin, some of the things needed by the super admin in the system are as follows: First, the need for Create, Read, Update, Delete (CRUD) features to manage users at the admin and student levels. Second, the need for features to download and upload a large amount of data that will be entered into the database. Third, the need for features to export and import data in Excel format for data summary and report generation.

Functional requirements for admin, some of the things needed by the Admin in the system are as follows: First, the need for a feature to display the status of a letter's process (in progress, rejected, and completed). Second, the need for Create, Read, Update, Delete (CRUD) buttons for letter management. Third, the need for features to download and upload completed processed letters. Fourth, the need for a feature to display reports of letters that have been processed, with options for monthly and yearly reports for data summary.

Functional requirements for student, some of the things needed by student users in the system are as follows: First, the need for a feature that can automatically generate a letter of request for letter submission. Second, the need for a feature that provides forms/textareas/fields for filling in data other than student data (NIM, Name, Faculty). Third, the need for features to download processed letters and upload additional files/documents if the submitted letter requires supplementary documents other than the request letter. Fourth, the need for a feature to monitor the progress of submitted letters.

Non-functional requirements, these requirements consist of properties stored by the system. For the successful implementation of the generated system, two components of information technology are required: hardware and software.

## 3.2. Planning

#### 3.2.1. Estimating

The initial step is to collect the data required to develop this system. This data includes information on letter types, processes for submitting student letters, and requirements for submitting letters for each letter type until the letter is issued. Second, the author creates the system's logic, such as input and output logic, as well as submission and letter logic. Third, use the Laravel framework to incorporate the logic design that has been created into the PHP programming language. Fourth, create the display that appears when the user accesses the system. Fifth, put the system through its paces to evaluate if it lives up to expectations. Sixth, do maintenance or fixes on various errors that were not noticed during the system's construction.

## 3.2.2. Schedulling

The system development process took approximately two months, starting from September to October 2022. It began with data collection from September 1, 2022, to September 7, 2022. The logic design phase followed, starting from September 8 to September 14, 2022. Afterward, the logic was translated into a programming language, which was done from September 15, 2022, to September 31, 2022. The next phase involved building the user interface, which started on October 1 and continued until October 10, 2022. Following that, a rough test of the system was conducted from October 11 to October 20, 2022. Lastly, the author worked on fixing any errors or issues, which was done from October 21 to October 25, 2023.

#### 3.2.3. Tracking

The author conducted research by referring to several journal articles with titles similar to the author's research topic, such as "administration system for letter submission and issuance", "designing an administration system for incoming and outgoing letters", and others. Additionally, references were also drawn from existing applications. However, these applications had some shortcomings, such as differences in the letter submission process compared to the author's case study. As a result, improvements were needed in these applications. The development of this information system involved several stages. The author created the application using the Laravel programming language and the Bootstrap 4 CSS front-end framework.

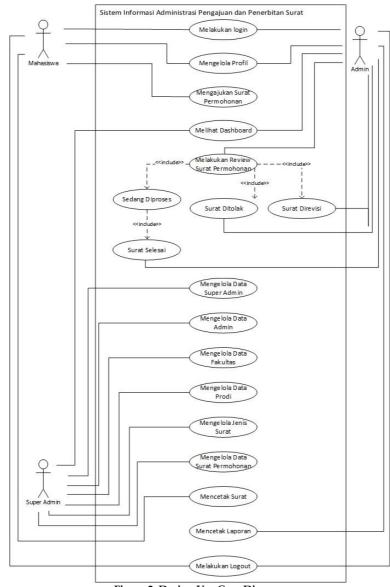
#### 3.3. Modelling

#### 3.3.1. Data structure

On a system using a database, use the .env file which contains the syntax for connecting to the database. The Laravel framework already has the MVC (Model, View, Controller) mechanism for data preparation. Model contains coding for database activities, View contains coding for the display of the system being constructed, and Controller contains coding to connect the View and Model [9].

#### 3.3.2. Design in general

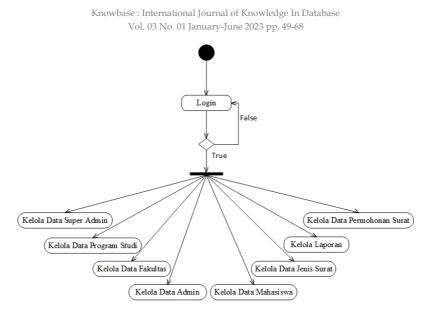
Use case diagram. Use case diagrams describe the expected functionality of a system. Use cases are used to represent an interaction between actors and the system [13]. Figure 2 is a use case diagram for this research.



Knowbase : International Journal of Knowledge In Database Vol. 03 No. 01 January-June 2023 pp, 49-68

Figure 2. Design Use Case Diagram

Activity diagram. This diagram depicts the workflow of a system or a menu within the system. It's important to note that this diagram illustrates what is done by the system, not what is done by the actor [14]. Figure 3, Figure 4, and Figure 5 are a activity diagram for this research.





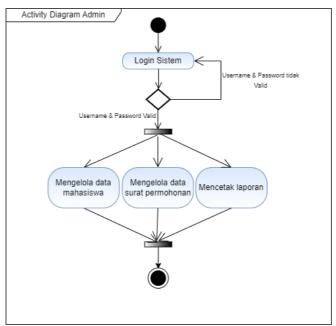


Figure 4. Activity Diagram Admin

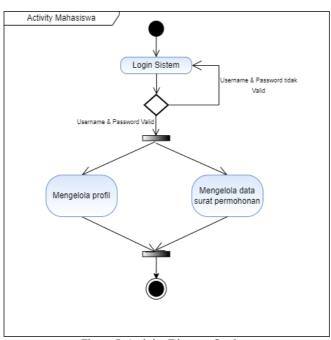


Figure 5. Activity Diagram Student

# 3.3.3. Output design

Figure 6, Figure 7, Figure 8, Figure 9, and Figure 10 are the output design.

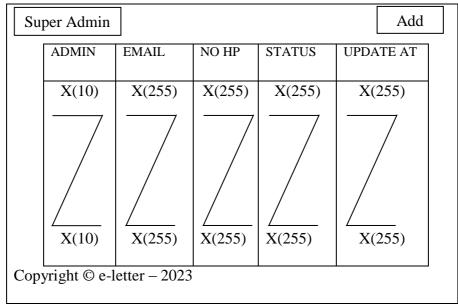


Figure 6. Super Admin Output Design

Knowbase : International Journal of Knowledge In Database Vol. 03 No. 01 January-June 2023 pp, 49-68

Admin				Add
ADMIN	EMAIL	NO HP	STATUS	UPDATE AT
X(10)	X(255)	X(255)	X(30)	X(10)
X(10)	X(255)	X(255)	X(30)	X(10)
Copyright © e-l	etter – 2023	<u> </u> 3		

Figure 7. Admin Output Design

Admin	1				Add	
AD	MIN	EMAIL	NO HP	STATUS	UPDATE AT	
X	X(10)	X(255)	X(255)	X(30)	X(10)	
	(10)	X(255)	X(255)	X(30)	X(10)	
Copyrig	ht © e-l	etter – 2023				

Figure 8. Student Output Design

Knowbase : International Journal of Knowledge In Database Vol. 03 No. 01 January-June 2023 pp, 49-68

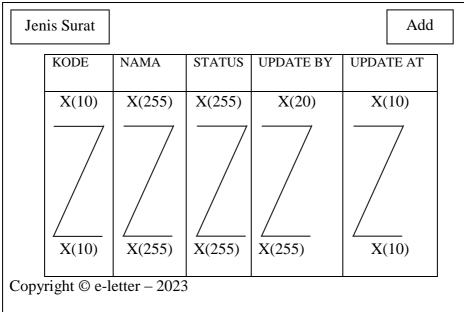


Figure 9. Letter Type Output Design

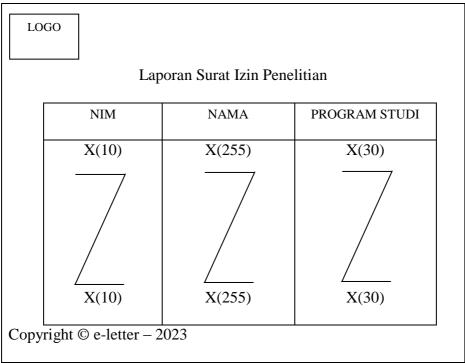


Figure 10. Letter Report Output Design

## 3.3.4. Input design

Figure 11, Figure 12, Figure 13, Figure 14, Figure 15, and Figure 16 are the input design.

Tambah Surat			
Kode			
bigint(20)			
Nama			
varchar(255)			
Data yang wajib di isi			
Judul Skripsi			$\equiv$
Lokasi Penelitian			$\equiv$
Label	Value		
+ Add Data Required			
	lrop a file here or click	(	
Please ensure the file shou	uld be in blade.php !		
Status O Active O Inactive			
	Submit	Ca	incel
71 44	Latter Innut Design		

Figure 11. Letter Input Design

Tambah Super Admin	
Username	Email
varchar(255)	varchar(255)
Kata Sandi	Ulangi Kata Sandi
varchar(255)	varchar(255)
Nama	Nomor Hp
varchar(255)	varchar(255)
Alamat	
varchar(255)	
Required image with text Status Active O Inactive	aspect ratio 1:1 Browse
	Submit Cancel

Figure 12. Super Admin Input Design

Tambah Admin	
Username	
varchar(255)	
NIP	Email
varchar(255)	varchar(255)
Kata Sandi	Ulangi Kata Sandi
varchar(255)	varchar(255)
Nama	Nomor Hp
varchar(255)	varchar(255)
Alamat	
varchar(255)	
Required image with text	aspect ratio 1:1 Browse
O Active O Inactive	
	Submit Cancel

Figure 13. Admin Input Design

Username	NIM	Kata Sandi
varchar(255) varchar(255)		varchar(255)
Email		Ulangi Kata Sandi
varchar(255)		varchar(255)
Fakultas		Alamat
varchar(255)	3	~
Prodi		varchar(255)
varchar(255)	2	
Nama		Alamat
varchar(255)		Required image with aspect ratio 1:1
Tempat Lahir	Tanggal Lahir	text Browse
varchar(255)	date	
No Hp		Status O Active O Inactive
varchar(255)		

Figure 14. Student Input Design

Tambah Fakultas
Kode bigint(20)
Nama varchar(255)
Status O Active O Inactive
Submit Cancel

Figure 15. Faculty Input Design

Tambah Program Studi		
Fakultas bigint(20)		
Kode		
bigint(20)		
Nama		
varchar(255)		
Status O Active O Inactive		
	Submit Canc	el

Figure 16. Study Program Input Design

# 3.3.5. Database design

Table 1, Table 2, Table 3, Table 4, and Table 5 are database designs.

No	Field Name	Туре	Width	Description
1	Id	Bigint	20	User ID
2	auth_id	Bigint	20	Login ID authentication to determine user level
3	faculty_id	Bigint	20	Faculty ID
4	Code	Varchar	255	Study program code
5	Name	Varchar	255	Name of study program
6	remember_token	Varchar	100	
7	State	Smallint	6	status
8	created_at	timestamp		
9	updated_at	timestamp		

Table 1	. Study	Program	Database	Design
---------	---------	---------	----------	--------

Table 2. Super Admin Database Design				
No	Field Name	Туре	Width	Description
1	Id	Bigint	20	User ID
2	Email	Bigint	20	User Email
3	Name	varchar	255	User Name
4	No_hp	varchar	255	User phone number
5	Address	Text		User address
6	Photos	Text		User photo
7	Email_verified_at	timestamp		Verify user e-mail
8	created_at	timestamp		
9	updated_at	timestamp		

# Table 2. Super Admin Database Design

#### Table 3. Database Admin Design

1	Id	D: : : :		Description
		Bigint	20	User ID
2	Email	Bigint	20	User Email
3	Name	Varchar	255	User Name
4	No_hp	Varchar	255	User phone number
5	Address	Text		User address
6	Photos	Text		User photo
7	Email_verified_at	timestamp		Verify user e-mail
8	created_at	timestamp		
9	updated_at	timestamp		

#### Table 4. Student Database Design

No	Field Name	Туре	Width	Description
1	Id	Bigint	20	User ID
2	auth_id	Bigint	20	id login untuk menetukan level user
3	program_study_id	Bigint	20	Id program studi
4	Nim	varchar	255	
5	Email	varchar	255	User Email
6	Name	varchar	255	User Nama
7	no_hp	varchar	255	User phone number
8	date_of_birth	Date		
9	place_of_birth	varchar	255	
10	Address	varchar	255	User address
11	Photos	Text		User photo
13	created_at	timestamp		
14	updated_at	timestamp		

	Table	e 5. Mail Databa	ise Design	
No	Field Name	Type	Width	Description
1	Id	Bigint	20	Letter Id
2	owner_id	Bigint	20	Student Id
3	editor_id	Bigint	20	Editor/admin Id
4	type_id	Bigint	20	
5	student_id	Bigint	20	Student Id
6	submitted_date	datetime		Date submitted
7	Data	Text		
8	Comment	Text		
9	State	Smallint	6	

10	created_at	timestamp	
11	updated_at	timestamp	

#### 3.4. Construction

This stage contains the syntax used in making this system, the syntax has been arranged in divided folders according to what is explained in the theory above with the MVC method [15]. There are several stages involved. First, Testing is the phase where the completed information system is evaluated after it has been built, and if any issues are identified during testing, they will be addressed. Second, Testing using the Black Box method. Table 6 below is the rusult of black box testing.

	Table	6. Black Box Testing Result	
No	Design And Process	Which are expected	Conclusion
1	Open login page	The admin login page appears	Succeed
2	Open main page	The main menu page appears	Succeed
3	Click the super admin data menu	The super admin page appears	Succeed
4	Click the super admin input form	The super admin input form appears	Succeed
5	Click the admin data menu	Show admin page	Succeed
6	Click admin input form	The admin input form appears	Succeed
7	Click the faculty data menu	The faculty page appears	Succeed
8	Click the faculty input form	The faculty input form appears	Succeed
9	Product data menu	Show product page	Succeed
10	Click the product input form	The study program input form appears	Succeed
11	Click the student data menu	The student data page appears	Succeed
12	Click on the student input form	The student data input form appears	Succeed
13	Click the letter type menu	The letter type page appears	Succeed
14	Click the letter type input menu	The letter type input appears	Succeed
15	Click the application menu	The application page appears	Succeed
16	Click the application input menu	Show input application	Succeed

The following are some views of the system that has been designed. Figure 17 is main page.



Figure 17. Main Page

Figure 18 is profile menu.

Perbarui Profile	
Email	
superadmin1@gmail.co	om
Nama	No Hp
Super Admin 2	0819239122
Alamat	
Alamat	
	Please fill out this field.
Foto Profil	
1	
/ -	Submit Cancel
Figu	re 18. Profile Menu

-

Figure 19 is super admin menu.

V Dashbo	oard   E-Letter X	+	-					v LO X
$\leftrightarrow$ $\rightarrow$	C localhost/e-letter	/public/id/manage/da	shboard					९ 🖻 🖈 🖨 🛄 🗄 :
•							Ċ	Super Admin 2 Super Admin
86								
•	Dashboard						1	
20	1	苞	0		2		0	
₽	Menunggu direview	<b>.</b>	Menuunggu direvisi	8	Selesai	~	Ditolak	0
۲		7		-				
*		2						
$\simeq$								
al								
			Figure 1	19. Super A	dmin Menu			

Figure 20 is admin menu.

	C () localhost/e-letter/public		nggunaan Ar x +		0		Q	
•	Dashboard						1	dministrator 1 Administrator
2	<b>1</b> Menunggu direview	•	<b>O</b> Menuunggu direvisi	00	<b>2</b> Selesai	*	<b>O</b> Ditolak	0
	2	7						

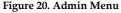


Figure 21 is student menu.

Dashboard >	Sumt					1	1	ebri Sasa Mila Student
Surat	Surat			 	 	1.5		+ Tamb
Surat						2/	7	- Tame
Show 10	entries					2arch:		
# JENIS		NIM		FAKULTAS	PROGRAM STUDI	STATUS		LAST UPDATED
-	Keterangan Lulus	3219288	Febri Sasa Mila	Ekonomi & Bísnis Islam	Ekonomi Islam	Selesai		01 Feb 2023, 13:3
E Surat	Izin Penelitian	3219288	Febri Sasa Mila	Ekonomi & Bisnis Islam	Ekonomi Islam	Selesai		01 Feb 2023, 15:1
Surat	Keterangan Lulus	3219288	Febri Sasa Mila	Ekonomi & Bisnis Islam	Ekonomi Islam	Menunggu direview		13 Feb 2023, 17:5
Showing 1 to	3 of 3 entries							
	1							



Dashboard > Fakultas	
Fakultas	2
Show 10 v entries	Search:
# 🔆 KODE 🗘 NAMA	🗘 STATUS 🗘 UPDATED BY 🗘 LAST UPDATED
FEI Ekonomi & Bisnis Islam	Aktif Super Admin 2 01 Feb 2023, 13:28
Showing 1 to 1 of 1 entries	
1	
1	nuro 22 Eagulty Manu

Figure 22. Faculty Menu

Figure 23 is study program menu.

Dashboa	rd > Program Sti	1 udi				G	Super Admin	5.
Program	n Studi				2-		+ Tamba	h
Show	10 - entries				Search:			
# 0	KODE 0	NAMA	FAKULTAS	STATUS	UPDATED BY		LAST UPDATED	
1	el	Ekonomi Islam	Ekonomi & Bisnis Islam	Aktif	Super Admin 2		01 Feb 2023, 13:28	
1	e2	Perbankan Syariah D3	Ekonomi & Bisnis Islam	Aktif	Super Admin 2		01 Feb 2023, 13:28	
1	e3	Perbankan Syariah	Ekonomi & Bisnis Islam	Aktif	Super Admin 2		01 Feb 2023, 13:28	
1	e4	Ekonomi Syariah	Ekonomi & Bisnis Islam	Aktif	Super Admin 2		01 Feb 2023, 13:28	
/	e5	Akuntansi Syariah	Ekonomi & Bisnis Islam	Aktif	Super Admin 2		01 Feb 2023, 13:28	
/	e6	Pariwisata Syariah	Ekonomi & Bisnis Islam	Aktif	Super Admin 2		01 Feb 2023, 13:28	
/	e7	Manajemen Haji dan Umrah	Ekonomi & Bisnis Islam	Aktif	Super Admin 2		01 Feb 2023, 13:28	
-	e8	Manajemen Bisnis Syariah	Ekonomi & Bisnis Islam	Aktif	Super Admin 2		01 Feb 2023, 13:28	

Figure 23. Study Program Menu

Figure 24 is letter type menu.

Dashboard >	Jenis Surat	1				Super Admin 2 Super Admin	1
Jenis Surat						+ Tam	nbah
Show 10	entries				2 Search:		
# 🔅 кор	E (C)	NAMA	STATUS	UPDATED BY		LAST UPDATED	
sn		Surat Izin Penelitian	Aktif	Super Admin 2		01 Feb 2023, 13:31	
<b>S</b> 12		Surat Izin Observasi	Aktif	Super Admin 2		01 Feb 2023, 13:31	
SKP		SK Pembimbing	Aktif	Super Admin 2		01 Feb 2023, 13:31	
SKT		Surat Keterangan Aktif Kuliah	Aktif	Super Admin 2		01 Feb 2023, 13:31	
SKT:		Surat Keterangan Selesai Penelitian	Aktif	Super Admin 2		01 Feb 2023, 13:31	
SKT.	5	Surat Keterangan Lulus	Aktif	Super Admin 2		01 Feb 2023, 13:31	
SPM		Surat Praktek Mata Kuliah	Aktif	Super Admin 2		01 Feb 2023, 13:31	
SPP		Surat Penunjukan Promotor	Aktif	Super Admin 2		01 Feb 2023, 13:31	

Figure 24. Letter Type Menu

Figure 25 is print letter report menu.

← → C ①		and the second se				
	localhost/e-letter/public/id/admin/repo	irt				Q @ ☆ <b>&gt; □</b> .
•						C Administrator 1
at Dash	hboard > Laporan					
	Surat					
5 Fil	ter Report 1	Periode	Bulan	Tahun		3
	urat Permohonan	Bulanan	January	2023	Download	
3	urat Permononan -	Bulanan	January	2025		
			1			
	iurat Permohonan		/			
5	iurat Permohonan Per Fakultas		2			
S	iurat Permohonan Mahasiswa					

Figure 25. Print Letter Report Menu

## 3.5. Deployment

## 3.5.1. Delivery

Product delivery to users is accomplished by sending links from the system to students via social media, and for the web admin, it can be viewed by professors via the network by entering the url provided.

#### 3.5.2. Support

The system offers benefits to the Faculty of Islamic Economics and Business, as it operates effectively, is user-friendly, attractive, efficient, and innovative. The system can be used anytime and anywhere.

#### 3.5.3. Feedback

In this phase, updates are made to the system and corrections are applied to address various shortcomings that were identified during the system testing phase.

## 4. Conclusion

Based on the discussion presented in the previous explanation and the results of the conducted research on the e-letter system using the Laravel and Bootstrap frameworks, it can be concluded that this administrative information system can facilitate the process of letter submission and issuance for students. It also allows for monitoring the status or progress of a submitted letter. Likewise, it benefits administrators/staff at the faculty by enabling them to monitor letters, generate summary reports using predefined schemes, and ultimately simplifies their work.

#### References

- [1] Z. Sesmiarni, "Efikasi Diri Mahasiswa Di Perguruan Tinggi," Anal. J. Pendidik., vol. 11, no. 2, p. 115, 2014.
- [2] Y. Hadiwijaya, Administrasi Pendidikan. Medan: Perdana Publishing, 2002.
- [3] Peraturan Pemerintah Republik Indonesia Nomor 4 Tahun 2014 Tentang Penyelanggaraan Pendidikan Tinggi dan Pengelolaan Perguruan Tinggi, "PP Nomor 04 Tahun 2014," 2014.
- [4] F. Masykur, I. Makruf, and P. Atmaja, "Sistem Administrasi Pengelolaan Arsip Surat Masuk Dan Surat Keluar Berbasis Web," Indones. J. Netw. Secur., vol. 4, no. 3, pp. 1–7, 2015.
- [5] M. F. Ramadhan et al., "Administrasi Surat Menyurat Studi Kasus: Kesekretariatan Badan Eksekutif," Indones. J. Inf. Syst., vol. 1, no. 1, 2018.
- [6] N. Ikhsan and S. Ramadhani, "Sistem Informasi Administrasi Surat Menyurat," J. Teknol. Dan Sist. Inf. Bisnis, vol. 2, no. 2, pp. 141–151, 2020.
- [7] A. Faisal and N. Khairina, "Sistem Informasi Administrasi Surat Masuk Dan Surat Keluar Pada Dinas Pendidikan Kota Medan," REMIK (Riset dan E-Jurnal Manaj. Inform. Komputer), vol. 4, no. 2, p. 54, 2020, doi:

10.33395/remik.v4i2.10557.

- [8] E. Wanti, R. Okra, L. Efriyanti, and H. A. Musril, "Perancangan Sistem Antrian Peminjaman Buku Di Perpustakaan SMKN 1 Bukittinggi Berbasis Android," KOLONI J. Multidisiplin Ilmu, vol. 1, no. 4, pp. 102–108, 2022.
- [9] Z. Marzuki and H. A. Musril, "Perancangan Sistem Informasi Akademik Siswa Menggunakan Codeigniter 3 Di SMKN 4 Payakumbuh," J. Edukasi Elektro, vol. 5, no. 1, pp. 49–55, 2021, doi: 10.21831/jee.v5i1.37190.
- [10] E. Oktaviani, Rodianto, S. Noviana, and Nawassyarif, "Rancang Bangun Sistem Informasi Untuk Meningkatkan Tata Kelola Administrasi Surat Menyurat," J. Inform. Teknol. dan Sains, vol. 2, no. 3, pp. 203–207, 2020, doi: 10.51401/jinteks.v2i3.757.
- [11] I. M. Tegeh and I. N. Jampel, Model Penelitian Pengembangan. yogyakarta: Graha Ilmu, 2014.
- [12] P. Setiawan and Sulistiowati, "Rancang Bangun Aplikasi Pengolahan Data Evaluasi Proses Belajar Mengajar Berbasis Web," Jsika, vol. 4, no. 2, pp. 1–6, 2015.
- [13] F. Annas, "Perancangan Sistem Informasi Bank Soal Online Di Smp Negeri 3 Matur," J. Educ. J. Educ. Stud., vol. 4, no. 2, p. 150, 2020, doi: 10.30983/educative.v4i2.2522.
- [14] M. R. Darmawan and H. A. Musril, "Perancangan Sistem Pendaftaran Audiens Seminar Proposal di Institut Agama Islam Negeri (IAIN) Bukittinggi," J. Teknol. dan Inf., vol. 11, no. 1, pp. 26–39, 2021, doi: 10.34010/jati.v11i1.3346.
- [15] Zulmahendra and S. Derta, "Penjadwalan Kuliah Otomatis Menggunakan Algoritma Genetika," JSI J. Sist. Inf., vol. 12, no. 2, p. 2020, 2020, [Online]. Available: http://ejournal.unsri.ac.id/index.php/jsi/index